

HYDRAULIC DRIVE MULCHERS





"Mulchers are a long-term investment.

It is important to us that you remain satisfied with your mulcher."

SEPPI M. SpA

#### Our commitment

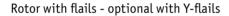
- > Founded in 1939, we have been manufacturing mulchers since 1971
- Regardless of the manufacturer or brand, we only choose materials and products that meet our rigorous quality criteria
- > Continuous research and development
- > High quality and optimal service

#### Your advantages

- > Reliable equipment as the result of years of experience in the sector
- > High quality materials to take on the harshest work conditions and quarantee maximum durability
- > Advanced technology for an investment for the future
- > Consulting and after sales service: You can rely on us!

#### Rotors & tools









Flails or Y-flails/knives for agriculture and greenspace maintenance > SMWA skid steer · SMO skid steer



#### Forestry rotor with swinging hammers



Hammers made of wear-resistant steel; recommended for work on the soil surface, maintenance of forest and forest roads, and electric lines and pipelines

> MINIFORST cl · MIDIFORST dt hyd



Rotor with fixed hammers







MINI DUO<sup>TM</sup> with two tungsten carbide tips are particularly efficient on wood / stumps

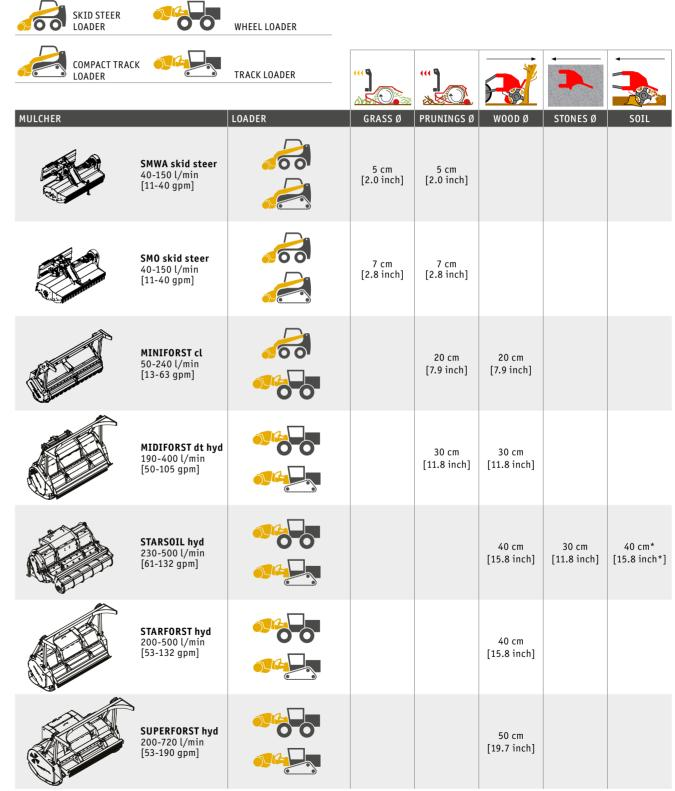
> MINIFORST cl  $\cdot$  MIDIFORST dt hyd  $\cdot$  STARFORST hyd  $\cdot$  SUPERFORST hyd

MINI BLADE™ with blade as an option on MINIFORST cl

MONO PROTECT™ with a protruding point and four inserts made of tungsten carbide, these hammers are perfect for crushing stones, grinding wood and tilling the soil > STARSOIL

The hammers are protected by the hammer supports; with our patented system the hammers are easily interchangeable

#### Hydraulic drive mulchers - an initial overview.



<sup>\*</sup> and deeper, depending on working conditions



## SMWA + SMO skid steer

150-250 bar | 40-150 l/min

#### Professional greenspace maintenance on compact loaders

The compact mulchers SMWA skid steer and SMO skid steer mulch grass and brush up to 5 cm [2"] and 7 cm [2.8"] in diameter.

These machines are particularly suitable for the maintenance of greenspace. They efficiently cut and mulch grass and light brush. Typical applications are on construction sites, in parks, on roadsides and on farms.

### Standard version and characteristics

- > SMWA skid steer mulches wood up to 5 cm [2"]Ø
- > SMO skid steer mulches wood up to 5 cm [2.8"]Ø
- > Working speed 3-10 km/h
- > SAE skid steer attachment interface, floating to follow the contours of the ground
- > Belt transmission
- > Adjustable rear hood with rubber protection
- > Front protection with metal flaps
- > Chassis made of high tensile steel
- > Tempered counterknives
- > Adjustable support roller
- > Standard rotor with flails

Working width

Overall width

SMW flails standard

Y-flails (SMW) OPT-030

Depth

Height



# Optional configuration and accessories

- > Rotor with Y-flails OPT-030
- > Variable displacement motor with relief valve
- > STOPSAFE™ safety valve
- > Roller scraper
- > Universal attachment for wheel loader

155 cm [61"] 175 cm [69"] 200 cm [79"]

90 cm [35"]

95 cm [37"]

24

445 kg [981 lb) 496 kg [1094lb) 525 kg [1158lb]

90 cm [35"]

95 cm [37"]

21



#### TOOLS · SMWA skid steer



SMW FLAIL STANDARD



Y-FLAIL (SMW) OPT-030

#### SPECIFICATIONS · SMO skid steer

Weight (base value w/o options)

SPECIFICATIONS · SMWA skid steer

| SPECIFICATIONS . SMU SKID STEET |                   |
|---------------------------------|-------------------|
| Working width                   | 200 cm [79"]      |
| Overall width                   | 215 cm [83"]      |
| Depth                           | 110 cm [43"]      |
| Height                          | 110 cm [43"]      |
| Weight (base value w/o options) | 685 kg [1,510 lb] |
| Belts                           | 5                 |
| SMO flails <b>standard</b>      | 21                |
| Y-flails (SMO) OPT-030          | 30                |
|                                 |                   |

167 cm [66"]

90 cm [35"]

95 cm [37"]

15

21

#### TOOLS · SMO skid steer



SMO-FLAIL STANDARD



Y-FAIL (SMO) OPT-030

#### High-performance hydraulic drive

The transmission system of **SMWA skid steer** and **SMO skid steer** adapts to motors with hydraulic flow rates from 40 to 150 l/min. We are offering different variable displacement hydraulic motors with a relief valve.

Your SEPPI M. dealer will help you choose the correct motor for your application.

| HYDRAULIC DRIVE          |                                 |
|--------------------------|---------------------------------|
| Pressure                 | 150-250 bar [2,175 - 3,625 psi] |
| Required hydraulic flow  | 40-150 l/min [10.6 - 39.6 gpm]  |
| Required hydraulic hoses | 3 (pressure, return, drainage)  |
| Case drain pressure      | max. 1.5 bar                    |





### MINIFORST cl

150-350 bar | 50-240 l/min

## MINIFORST cl hydraulic transmission mulchers: compact & powerful for compact loaders

These forestry mulchers for skid steers are suitable for forestry work as well as the most demanding applications in landscaping and maintaining areas in which prunings, stumps and wood must be eliminated.

Assembled on a compact loader, they reach hard-to-access areas with great ease.

## Standard version and characteristics

- > Mulches wood up to 20 cm [8"] Ø
- > Working speed 0-5 km/h
- > SAE skid steer attachment interface
- > Belt transmission
- > Pressure gauge
- > Hydraulically operated hood
- > Rear chain protection
- > Chassis made of high tensile steel
- > Tempered counterknives
- > Support skids
- Standard rotor with MINI DUO fixed hammers

## Optional configuration and accessories

- > Forestry rotor with swinging hammers OPT-240
- > Forestry rotor with MINI BLADE fixed knives OPT-380
- > Guard frame
- > Electric valve for hood control with controls OPT-158
- > Variable displacement motor with relief valve
- > M-B00ST™ automatic variable displacement motor
- > Tachometer
- > Interface plates for loaders





| Working width                   | 150 cm [59"]        | 175 cm [69"]        | 200 cm [79"]        |
|---------------------------------|---------------------|---------------------|---------------------|
| Overall width                   | 181 cm [71"]        | 206 cm [81"]        | 231cm [91"]         |
| Depth                           | 99 cm [39"]         | 99 cm [39"]         | 99 cm [39"]         |
| Height                          | 86 cm [34"]         | 86 cm [34"]         | 86 cm [34"]         |
| Weight (base value w/o options) | 1.055 kg [2,326 lb] | 1.140 kg [2,513 lb] | 1.265 kg [2,789 lb] |
| Belts                           | 5                   | 5                   | 5                   |
| MINI-DUO fixed hammers standard | 30                  | 33                  | 36                  |
| Swinging hammers OPT-240        | 24                  | 29                  | 33                  |
| MINI-BLADE fixed knives OPT-380 | 30                  | 33                  | 36                  |
| SMO flails OPT-371              | 15                  | 18                  | 21                  |



FIXED HAMMER
WITH TIPS MADE OF
TUNGSTEN CARBIDE
STANDARD MINI DUO<sup>TM</sup>



SWINGING FORESTRY HAMMER OPT-240



FIXED KNIFE
OPT-380-MINI BLADE<sup>TM</sup>

#### High-performance hydraulic drive

The powerful transmission of the MINIFORST cl is compatible with hydraulic systems with flow rates of 50 to 140 l/min and is available with different types of hydraulic motors. The most powerful and efficient motor, the M-BOOST™ motor, delivers 40% more torque than standard motors.

Your SEPPI M. dealer will help you choose the correct motor for your application.

#### M-BOOST

HYDRAULIC DRIVE

Pressure 150-350 bar [2,175 - 5,075 psi]

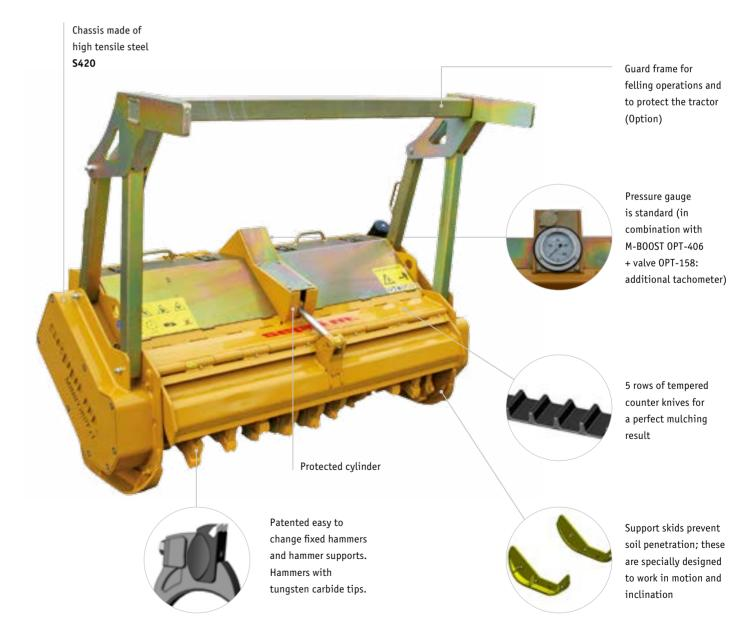
Required hydraulic flow 50-240 l/min [13.2 - 63.4 gpm]

Required hydraulic hoses 3 (pressure, return, drainage)

Case drain pressure max. 1.5 bar

#### REQUIRED HYDRAULIC FITTINGS

| Hydraulically operated hood | 1 double acting<br>(or OPT-158: electric valve<br>for hood control with controls) |
|-----------------------------|---|
| Hydraulic guard frame       | 1 double acting   |





## MIDIFORST dt hyd

150-350 bar | 190-400 l/min

#### SEPPI M.'s most classic forestry mulcher: the powerful MIDIFORST dt hyd

This mulcher has proven itself over the years. The frame and hood, built completely in wear-resistant steel, are equipped with counter knives that optimize mulching results.

The powerful rotor, with its forestry hammers and double drive, mulches bushes and wood of up to 30cm in diameter. It is also available with tungsten carbide tip hammers on request. There are different types of guard frames to choose from for felling operations and to protect the tractor.

#### Standard version and characteristics

- > Mulches wood up to 30 cm [12"] Ø
- > Working speed 0-5 km/h
- > Cat. 2 3-point linkage or universal attachment interface
- > Dual side belt transmission
- > Hydraulically operated hood
- > Chain protection
- > Chassis made of high tensile steel
- > Tempered counterknives
- > Supporting skids
- > Standard rotor with swinging forestry hammers

#### Optional configuration and accessories

- > Forestry rotor with fixed hammers MINI DUO OPT-228
- > Forestry rotor with swinging hammers OPT-193
- > Mechanical or hydraulic guard frame
- > Hydraulic block with pressure relief valve and internal hoses
- > Hydraulic motors with relief valve
- > M-BOOST™ automatic variable displacement motors
- > Toothed belt transmission
- > Interface plates for loaders



| SPECIFICATIONS                  |                    |                    |                    |
|---------------------------------|--------------------|--------------------|--------------------|
| Working width                   | 200 cm [79"]       | 225 cm [89"]       | 250 cm [98"]       |
| Overall width                   | 233 cm [92"]       | 258 cm [102"]      | 283 cm [111"]      |
| Depth                           | 128 cm [50"]       | 128 cm [50"]       | 128 cm [50"]       |
| Height                          | 115 cm [45"]       | 115 cm [45"]       | 115 cm [45"]       |
| Weight (base value w/o options) | 1.650 kg [3,640lb] | 1.970 kg [4,340lb] | 2.190 kg [3,830lb] |
| Belts                           | 2 x 5              | 2 x 5              | 2 x 5              |
| Swinging hammers standard       | 33                 | 38                 | 42                 |
| MINI DUO fixed hammers OPT-228  | 44                 | 48                 | 52                 |
| Swinging hammers OPT-193        | 33                 | 38                 | 42                 |



SWINGING FORESTRY HAMMER STANDARD



WITH 2 TIPS MADE OF TUNGSTEN CARBIDE OPT-228 · MINI DUO™



SWINGING HAMMER WITH 3 TIPS MADE OF TUNGSTEN CARBIDE OPT-193

#### High-performance hydraulic drive

40% more torque than standard motors.

The powerful MIDIFORST dt hyd with double drive is compatible with tractors with hydraulic flow rates between 190 and 400 l/min and is available with different types of hydraulic motors. The most powerful and efficient, the M-BOOST™ motor, delivers

Your SEPPI M. dealer will help you choose the correct motor for your application.

Support skids

Standard skids

prevent soil penetration

to suit your application)

(different models available

| 141-00001 |      |   |   |
|-----------|------|---|---|
|           | <br> |   |   |
|           |      | _ | _ |
|           |      |   |   |
|           |      |   |   |
|           |      |   |   |

HYDRAULIC DRIVE Pressure 150-350 bar [2,175 - 5,075 psi] Required hydraulic flow 190-400 l/min [50.2 - 105.7 gpm] Required hydraulic hoses 3 (pressure, return, drainage) Case drain pressure max. 5 bar

| REQUIRED HYDRAULIC FITTINGS |                 |
|-----------------------------|-----------------|
| Hydraulically operated hood | 1 double acting |
| Hydraulic guard frame       | 1 double acting |



Replaceable

bolt-on rotor shaft

drive, optional with toothed belts; recommended when working in environments temperatures (hot / cold)

knives for a perfect mulching result

change fixed hammers and hammer supports. Hammers with tungsten carbide tips.

#### seppi mº

M-BOOST

## STARSOIL hyd

250-350 bar | 230-500 l/min

#### The most innovative development among all of the SEPPI M. hydraulic mulchers: STARSOIL hyd - stone crusher and forestry tiller all in one

It can carry out multiple jobs: crushing stones, recycling materials, stabilizing terrain, re-building and servicing roads, mulching wood... This versatile tiller has a innovative gear transmission system. Integrated cooling protects it from overheating during continuous work on stone and soil. Rotor speed can be easily regulated from the tractor cab. STARSOIL can be equipped with a compacting roller or guard frame, both with hydro-pneumatic levelling.

#### Standard version and characteristics

- > Crushes stones up to 30 cm [12"] Ø, mulches wood up to 40 cm [16"] Ø
- > Tills the soil as deep as 40 cm [16"] and deeper, depending on working conditions
- > Working speed 0-5 km/h
- > Universal attachment interface
- > Dual side parallel gear transmission with integrated cooling circuit
- > Control panel to switch the engine speed and to monitor and control oil temperature
- > Hydraulically operated hood
- > Chain protection
- > Chassis made of wear-resistant steel with internal replaceable plates
- > Tempered counterknives, anvil bar and crushing grid
- > Narrow in-depth skids
- > Rotor with combination of fixed hammers MONO PROTECT and MONO EXTREME

#### Optional configuration and accessories

- > Hydraulically operated compacting roller
- > Hydaulic quard frame
- > Hydraulic block with pressuure relief valve and internal hoses
- > M-B00ST™ automatic variable displacement motors and electrical control
- > Interface plates for loaders
- > Support skids
- \* Roller and guard frame not available in



| SPECIFICATIONS                  |                     |                   |
|---------------------------------|---------------------|-------------------|
| Working width                   | 225 cm [88"]        | 250 cm [98"]      |
| Overall width                   | 255 cm [100"]       | 280 cm [110"]     |
| Depth                           | 140 cm [55"]        | 140 cm [55"]      |
| Depth with roller               | 207 cm [81"]        | 207 cm [81"]      |
| Height                          | 134 cm [53"]        | 134 cm [53"]      |
| Weight (base value w/o options) | 2.875 kg [6,340 lb] | 3.000 kg [6,615"] |
| Weight with roller (base value) | 3.300 kg [7,300 lb] | 3.450 kg [7,600"] |
| Spur gears                      | 2 x 5               | 2 x 5             |
| Fixed hammers                   | 4+38+4              | 4+42+4            |



FIXED HAMMER WITH TIPS MADE OF TUNGSTEN CARBIDE MONO PROTECT™



LATERAL FIXED HAM-MERS WITH TIPS MADE OF TUNGSTEN CARBIDE MONO FXTRFMFT

#### High-performance hydraulic drive

The **STARSOIL hyd** is a versatile machine with double drive and powerful motors that is compatible with tractors with hydraulic flow rates between 230 and 500 l/min. You can choose from two M-BOOST™ motors that offer 40% more torque than standard

The number of revolutions can be modified from the instrument panel (slow for stones and soil, fast for wood).

Your SEPPI M. dealer will help you choose the correct motor for your application.

| HYDRAULIC DRIVE             |                                  |
|-----------------------------|----------------------------------|
| Pressure                    | 250-350 bar [3,625 - 5,075 psi]  |
| Required hydraulic flow     | 230-500 l/min [60.8 - 132.1 gpm] |
| Required hydraulic hoses    | 3 (pressure, return, drainage)   |
| Case drain pressure         | max. 5 bar                       |
| REQUIRED HYDRAULIC FITTIN   | GS                               |
| Hydraulically operated hood | 1 double acting                  |



Narrow in-depth skids are

standard. Optional skids

king on the surface

which are suitable for wor-

Transmission concept with spur gear motor, especially slim and space saving (integrated cooling)



Control panel to switch the engine speed and to monitor and control oil temperature

Hydraulic quard frame or roller



Guard frame for felling operations and to protect the tractor (option)

1 double acting



Chassis made of

resistant steel

**AR400** 

high tensile and wear-

with replaceble plates

Hydraulically operated compacting roller for depth control, may also be used as quard frame incl. roller scraper (option)



Adjustable anvil bar &

crushing grid to adjust the degree of mulching

Rotor: combination of fixed hammers with tungsten carbide tips and anti-wear hammer support; tempered counter- knives for a perfect mulching result



M-BOOST

## STARFORST hyd

200-350 bar | 200-500 l/min

#### STARFORST hyd is a compact mulcher of the highest performance classes

This machine features an aggressive rotor with efficient tungsten carbide tipped hammers. The exposed position of the rotor makes it easier to grasp material.

STARFORST is ideal for foresty management, cleaning after felling operations and power line maintenance. It mulches wood up to 40 cm [16 inch] in diameter. There are different types of guard frames to choose from for felling operations and to protect the tractor.

### Standard version and characteristics

- > Mulches wood up to 40 cm [16"]  $\emptyset$
- > Working speed 0-5 km/h
- > Universal attachment interface
- > Dual side belt transmission
- > Hydraulically operated hood
- > Chain protection
- > Chassis made of high tensile steel
- > Tempered counterknives
- > Supporting skids
- > Rotor with fixed hammers MINI DUO

## Optional configuration and accessories

- > Mechanical or hydraulic quard frame
- > Hydraulic block with pressure relief valve and internal hoses
- > Motors with relief valve
- > M-B00ST™ automatic variable displacement motors
- > Toothed belt transmission
- > Interface plates for loaders



| SPECIFICATIONS                  |                    |                    |                    |
|---------------------------------|--------------------|--------------------|--------------------|
| Working width                   | 200 cm [79"]       | 225 cm [89"]       | 250 cm [98"]       |
| Overall width                   | 246 cm [97"]       | 271 cm [107"]      | 296 cm [117"]      |
| Depth                           | 140 cm [55"]       | 140 cm [55"]       | 140 cm [55"]       |
| Height                          | 115 cm [45"]       | 115 cm [45"]       | 115 cm [45"]       |
| Weight (base value w/o options) | 2.640 kg [5,820lb] | 2.760 kg [6,085lb] | 2.920 kg [6,440lb] |
| Belts                           | 2 x 5              | 2 x 5              | 2 x 5              |
| MINI-DUO fixed hammers          | 44                 | 48                 | 56                 |




#### High-performance hydraulic drive

The powerful **STARFORST hyd** with double drive adapts to tractors with hydraulic flow rates between 200 and 500 l/min. The mulcher is available with different types of hydraulic motors. The powerful and efficient M-B00ST motor delivers 40% more torque than standard motors.

Your SEPPI M. dealer will help you choose the correct motor for your application.

| HYDRAULIC DRIVE             |                                  |
|-----------------------------|----------------------------------|
| Pressure                    | 200-350 bar [3,000 - 5,075 psi]  |
| Required hydraulic flow     | 200-500 l/min [52.8 - 132.1 gpm] |
| Required hydraulic hoses    | 3 (pressure, return, drainage)   |
| Case drain pressure         | max. 5 bar                       |
| REQUIRED HYDRAULIC FITT     | INGS                             |
| Hydraulically operated hood | 1 double acting                  |
| Hydraulic guard frame       | 1 double acting                  |



#### seppi mº

M-BOOST

1 double acting

## SUPERFORST hyd

200-350 bar | 290-720 l/min

#### High-performance mulcher for the most demanding challenges

SUPERFORST is the mulcher par excellence among the SEPPI M. hydraulic drive forestry mulchers. The powerful rotor with fixed hammers and hard metal tips has a double drive. It is also available with swinging hammers on request. The frame and hood, completely in wear-resistant steel, are equipped with counterknives that optimise results. It mulches wood up to 50 cm [20 inch] in diameter and is a strong partner during and after harvest.

There are different types of guard frames to choose from for felling operations and to protect the tractor.

### Standard version and characteristics

- > Mulches wood up to 50 cm [20"] Ø
- > Working speed 0-5 km/h
- > Universal attachment interface
- > Dual side belt transmission
- > Hydraulically operated hood
- > Chain protection
- > Chassis made of high tensile steel
- > Tempered counterknives
- > Supporting skids
- > Standard rotor with fixed hammers MINI DUO

## Optional configuration and accessories

- > Rotor with swinging hammers
- Mechanical or hydraulic guard frame
- > Hydraulic block with pressuure relief valve and internal hoses
- > Motor with relief valve
- > M-B00ST™ automatic variable displacement motors
- > Toothed belt transmission
- > Interface plates for loaders



| SPECIFICATIONS                  |                     |                     |
|---------------------------------|---------------------|---------------------|
| Working width                   | 225 cm [89"]        | 250 cm [98"]        |
| Overall width                   | 269 cm [106"]       | 294 cm [116"]       |
| Depth                           | 140 cm [55"]        | 140 cm [55"]        |
| Height                          | 125 cm [49"]        | 125 cm [49"]        |
| Weight (base value w/o options) | 3.700 kg [8,159 lb] | 4.000 kg [8,820 lb] |
| Belts                           | 2 x 5               | 2 x 5               |
| MINI-DUO fixed standard hammers | 48                  | 54                  |
| Swinging hammers OPT-193        | 42                  | 45                  |



FIXED HAMMER WITH 2 TIPS MADE OF TUNGSTEN CARBIDE STANDARD · MINI DUO™



SWINGING HAMMER WITH 4 TIPS MADE OF TUNGSTEN CARBIDE 0PT-193


#### High-performance hydraulic drive

High performance **SUPERFORST hyd** mulchers with double drive are compatible with tractors with hydraulic flow rates of up to 720 l/min and are available with different types of hydraulic motors. The powerful and efficient the M-BOOST™ motor delivers 40% more torque than standard motors.

Your SEPPI M. dealer will help you choose the correct motor for your application.

| HYDRAULIC DRIVE             |                                  |
|-----------------------------|----------------------------------|
| Pressure                    | 200-350 bar [3,000 - 5,075 psi]  |
| Required hydraulic flow     | 200-720 l/min [52.8 - 190.2 gpm] |
| Required hydraulic hoses    | 3 (pressure, return, drainage)   |
| Case drain pressure         | max. 5 bar                       |
| REQUIRED HYDRAULIC FITTINGS |                                  |
| Hydraulically operated hood | 1 double acting                  |

Hydraulic quard frame







You Tube www.youtube.com/seppimulcher

